

COM1 - Surface wiring EAN 4007841 751302 Article number 751302







Function description

Doesn't miss a thing. HF-presence detector Presence Control PRO HF 360 COM1 AP for indoors, ideal for WCs with toilet cubicles, changing rooms, stairwells, multi-storey car parks, kitchens, installation height up to 3.5 m, surface-mounting version for switching light 'ON' and 'OFF', 1 - 12 m reach, reach is electronically adjustable and can be limited in two directions, detection regardless of temperature, HF-sensor technology also detects movement through glass, wood and stud walls.

Technical specifications

Dimensions (L x W x H)	51 x 120 x 120 mm
Manufacturer's Warranty	5 years
Settings via	Remote control, DIP switches, Potentiometers, Smart Remote
With remote control	No
Version	COM1 - Surface wiring
PU1, EAN	4007841751302
Туре	Presence detector
Application, place	Indoors
Application, room	function room / ancillary room, kitchenette, stairwell, WC / washroom, Indoors
Colour	white
Colour, RAL	9010
Includes corner wall mount	No
Installation site	ceiling
Installation	Surface wiring, Ceiling

Technology, sensors	High frequency, Light sensor
Mounting height	2,50 – 3,50 m
Mounting height max.	3,50 m
Optimum mounting height	2,8 m
HF-system	5,8 GHz
Detection	also through glass, wood and stud walls
Detection angle	360 °
Angle of aperture	140 °
Sneak-by guard	Yes
Capability of masking out individual segments	Yes
Electronic scalability	Yes
Mechanical scalability	No
Reach, radial	Ø 12 m (113 m²)
Reach, tangential	Ø 12 m (113 m²)
Transmitter power	< 1 mW

https://www.steinel.de

Subject to technical modifications

04.2025 Page 1 from 4

HF 360

COM1 - Surface wiring EAN 4007841 751302 Article number 751302



Technical specifications

IP-rating	IP20	
Ambient temperature	from -25 up to 55 °C	
Material	Plastic	
Mains power supply	230 V / 50 – 60 Hz	
Fluorescent lamps, electronic ballast1500 W		
Fluorescent lamps, uncorrected	1000 VA	
Fluorescent lamps, series-correcte	ed 1000 VA	
Fluorescent lamps, parallel- corrected	1000 VA	
Switching output 1, low-voltage halogen lamps	2000 VA	
LED lamps < 2 W	100 W	
LED lamps > 2 W < 8 W	300 W	
LED lamps > 8 W	600 W	
Capacitive load in µF	176 μF	

Functions	Normal / test mode, Semi-/fully automatic, Pushbutton / switch mode, Manual ON / ON-OFF
Twilight setting	10 – 1000 lx
Time setting	30 s – 30 Min.
Basic light level function	No
Main light adjustable	No
Twilight setting TEACH	Yes
Constant-lighting control	No
Interconnection	Yes
Type of interconnection	Master/master, Master/slave
Interconnection via	Cable
Product category	Presence detector

Accessories

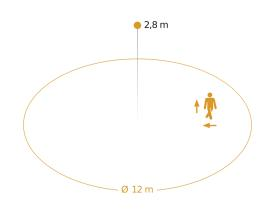
EAN 4007841 003036	Control PRO guard cage
EAN 4007841 000363	Surface-mounted adapter Control Pro IP54
EAN 4007841 009151	Remote control Smart Remote
EAN 4007841 559410	Service remote control RC8

HF 360

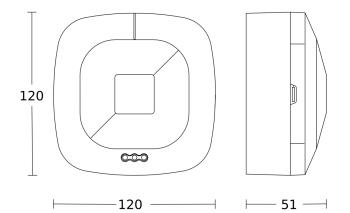
COM1 - Surface wiring EAN 4007841 751302 Article number 751302



Detection Zone

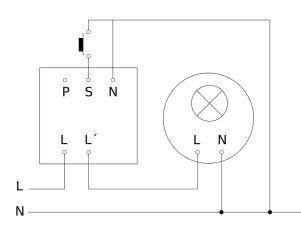


Dimension Drawing



Possible mounting height: 2,50 m – 3,50 m Orange: radial and tangential

Master circuit diagram

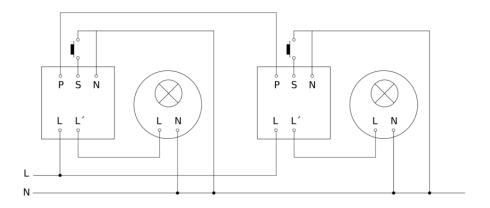




EAN 4007841 751302 Article number 751302



Master/master interconnection circuit diagram



Master/slave interconnection circuit diagram

